

Scheduling and Placement for Low-Carbon Edge/Cloud Computing

March 17, 2022 LCSC Seminar Series

Dr. Lauritz Thamsen

UofG - SoCS - GLASS

https://lauritzthamsen.org



Outline

- Background
- Simulation of Energy Consumption
- Temporal Cloud Workload Shifting
- Forecast-Based Admission Control
- Outlook & Summary

Acknowledgement

 Work done with PhD students in Prof. Kao's Distributed and Operating Systems group at TU Berlin



Philipp Wiesner



Dominik Scheinert



Kordian Gontarska



Ilja Behnke



Thorsten Wittkopp

Background

Data-Intensive Applications















Log Analysis



Scientific Data Analysis



Industry 4.0

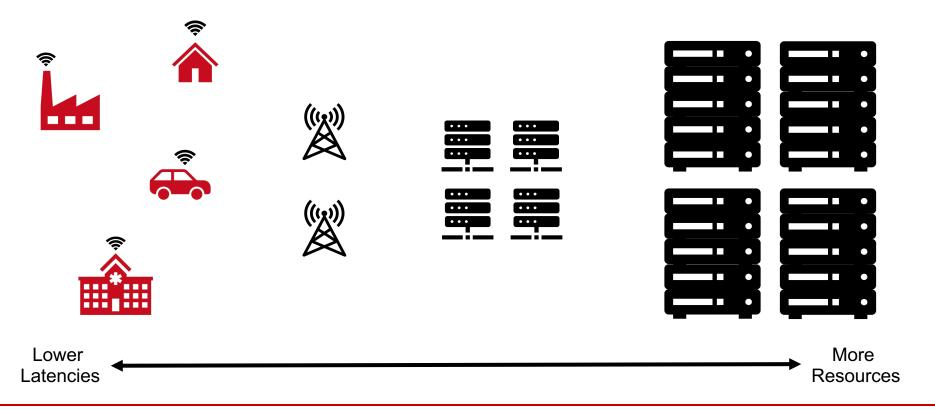


Smart Homes



Diverse Computing Infrastructures

Heterogeneous and dynamic distributed computing environments from devices to data centers



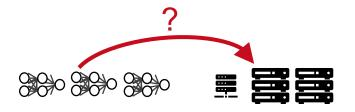
Research Questions

Given a job and objectives/constraints for its execution:

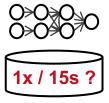
1. What resources to use for a job?

10 x **← ?**

2. When and where to run the jobs?



3. How to set system configurations?



Sustainability Objectives

- Low energy consumption: Caching, local computing, utilizing resources fully (before scaling out more), energy-efficient languages and systems, ...
- Low carbon emissions:
 - Grid energy carbon emissions are often different over time and locations → use low-carbon energy
 - On-site renewable energy sources → use all the green energy
- First requirement? Understanding energy demands...

LEAF: Energy Simulation

LEAF: Simulating Large Energy-Aware Fog Computing Environments.

Philipp Wiesner and Lauritz Thamsen. 5th IEEE International Conference on Fog and Edge Computing (ICFEC). IEEE. 2021

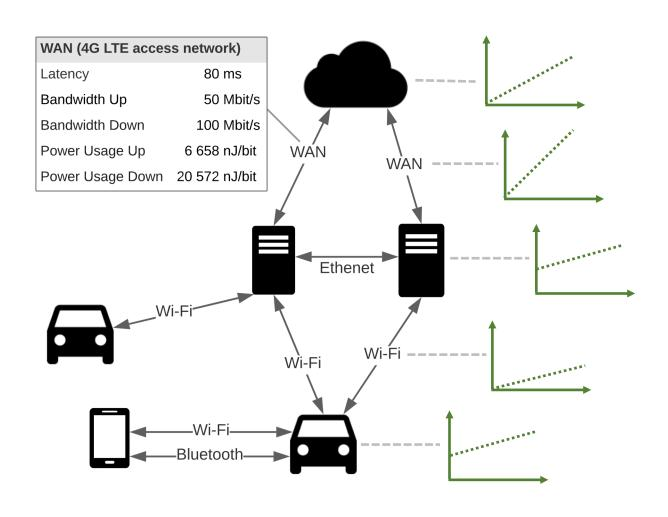
The "LEAF" Simulator

 Simulator for modeling the energy consumption of applications in cloud/fog/edge computing environments

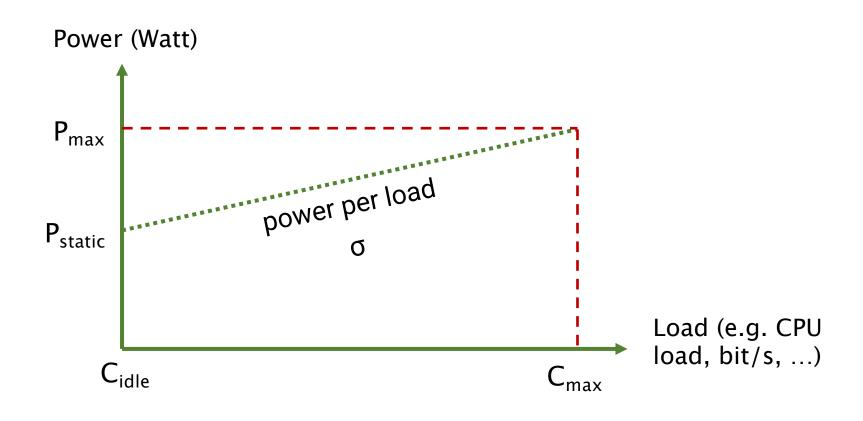
- Design goals:
 - holistic but granular power modeling
 - realistic and dynamic compute environments
 - energy-aware online decision making
 - thousands of devices & applications



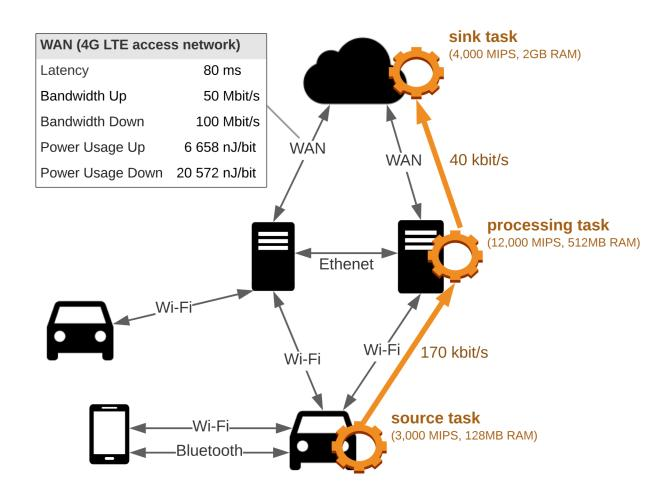
Infrastructure Model



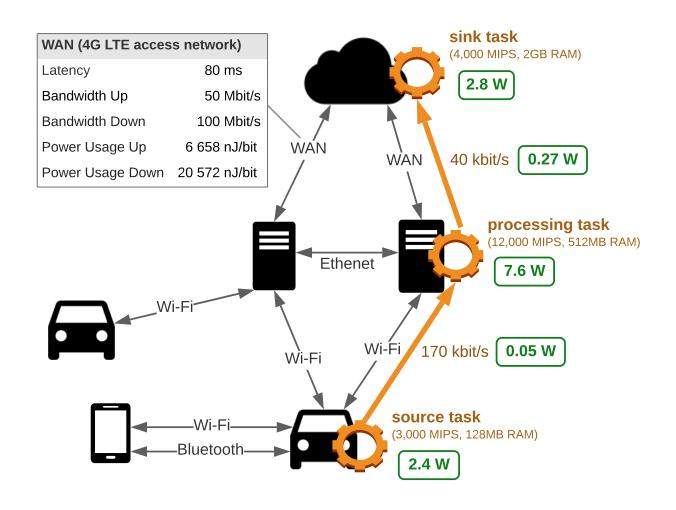
Power Modeling



Application Model

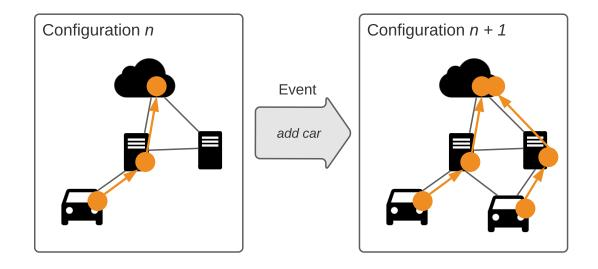


Application Power Usage



Event-Based Simulation

Events read and update the infrastructure and application models



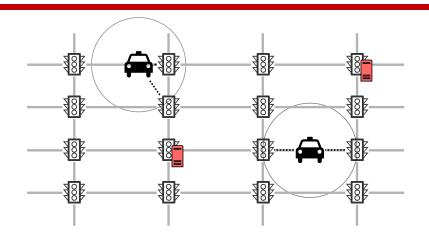
Experiment Setup

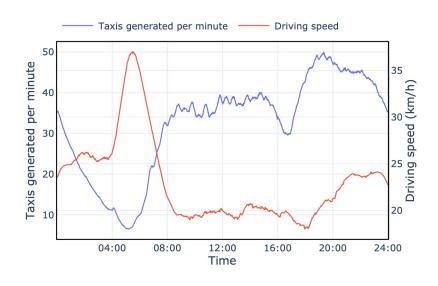
- 24 hours of taxi traffic
- time steps of one second

	Max load	P_{static}	σ
Cloud	∞	-	$700\mu\mathrm{W/MIPS}$
Fog node	$400000\mathrm{MIPS}$	$100\mathrm{W}$	$350\mu\mathrm{W/MIPS}$
$WAN_{STL} \rightarrow Cloud$	$50\mathrm{Mbit/s}$	-	$6658\mathrm{nJ/bit}$
$WAN \ _{Cloud} \rightarrow STL$	$100\mathrm{Mbit/s}$	-	$20572\mathrm{nJ/bit}$
Wi-Fi $Taxi \rightarrow STL$	$1.3\mathrm{Gbit/s}$	-	$300\mathrm{nJ/bit}$
$Wi\text{-}Fi_{STL} \rightarrow \text{STL}$	$1.3\mathrm{Gbit/s}$	-	$100\mathrm{nJ/bit}$

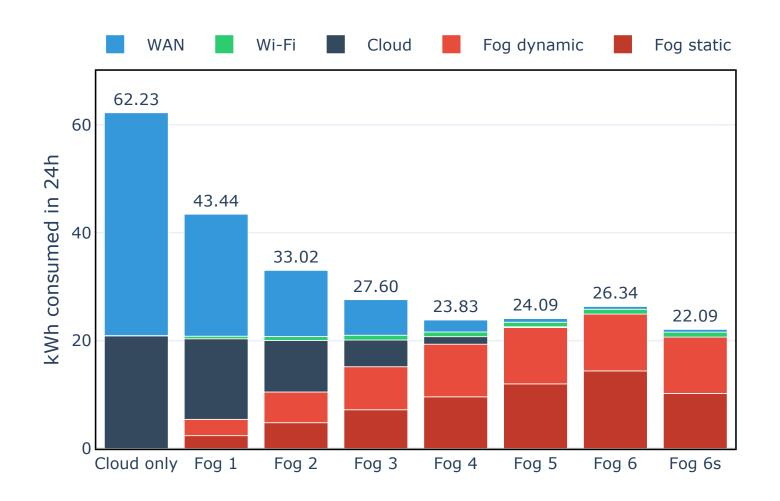
Two types of applications:

- CCTV: One for each traffic light
- V2I: One for each taxi

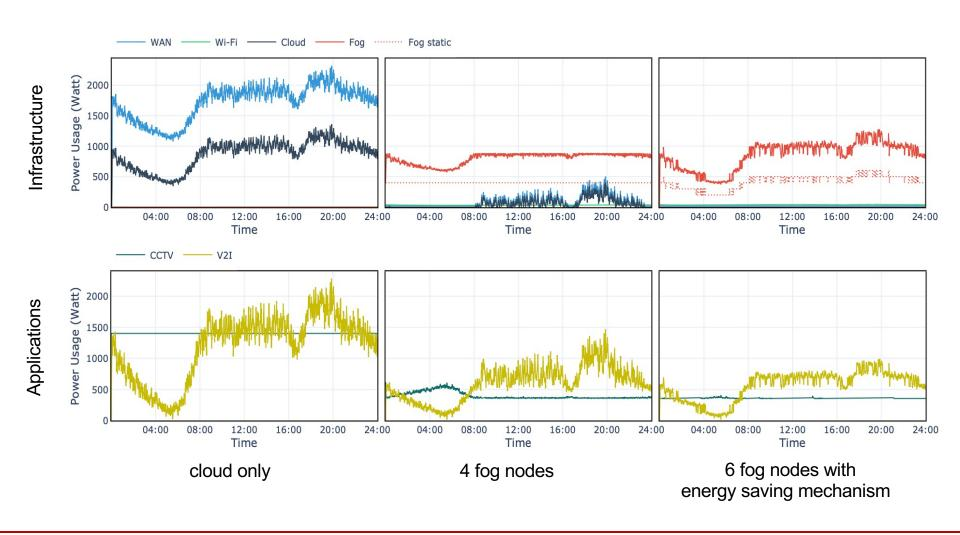




Experiment Results



Results Over Time



Cloud Workload Shifting

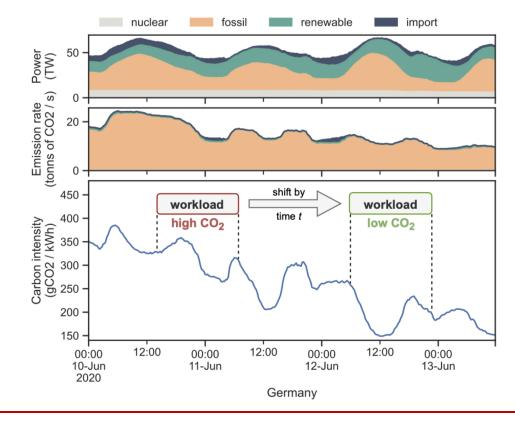
Let's Wait Awhile: How Temporal Workload Shifting Can Reduce Carbon Emissions in the Cloud. Philipp Wiesner, Ilja Behnke, Dominik Scheinert, Kordian Gontarska, and Lauritz Thamsen. 22nd ACM/IFIP International Middleware Conference (Middleware). ACM. 2021.

Motivation

 Data centers are responsible for >1% of global energy consumption, with best case projections for 3% in 2030

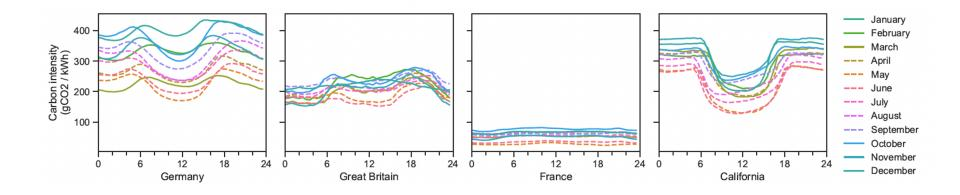
[1, 2]

 Low-carbon objective: Compute when and where low-carbon energy is available



Changing Carbon Intensity

What are the most promising times to shift work to?



 Carbon intensity: Amount of CO2 equivalent greenhouse gases emitted per kilowatt hour of energy

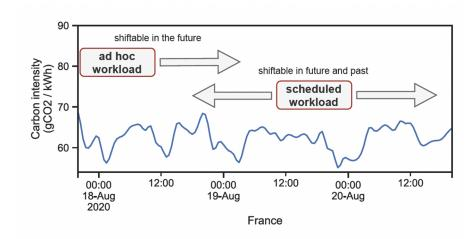
Shiftable Cloud Workloads

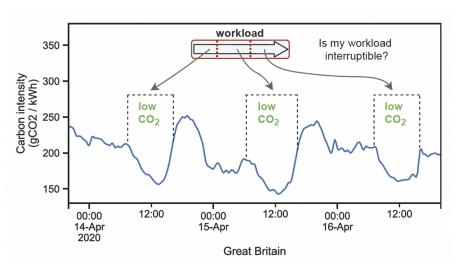
Ad hoc vs. scheduled

Temporal constraints

Job runtimes

Interruptibility





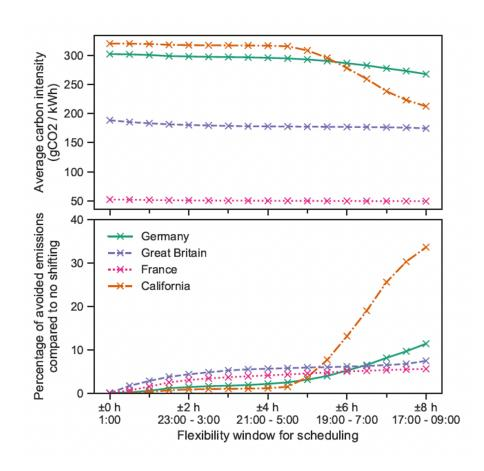
Experimental Evaluation

Evaluation of two scenarios using the LEAF simulator:

- Scenario 1 Periodic Jobs: Nightly builds, integration tests, database backups, generation of business reports, ...
- Scenario 2 Ad Hoc Jobs: ML training jobs, CI/CD, data analysis pipelines, scientific simulations, ...

Scenario 1: Periodic Jobs

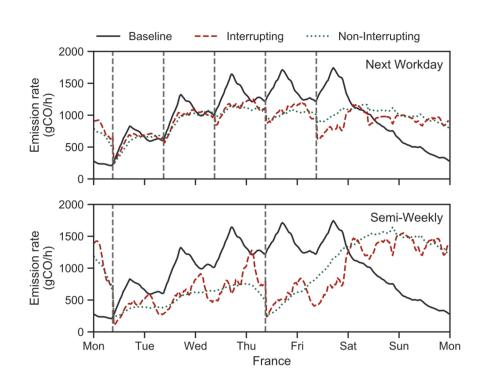
- Baseline: All jobs scheduled at 1 am in the night
- Increasing the window by
 +- 1h to allow scheduling
 between
 - 00:00 to 3:00 (+- 1h)
 - 23:00 to 4:00 (+- 2h)
 - ...
 - 17:00 to 9:00 (+- 8h)



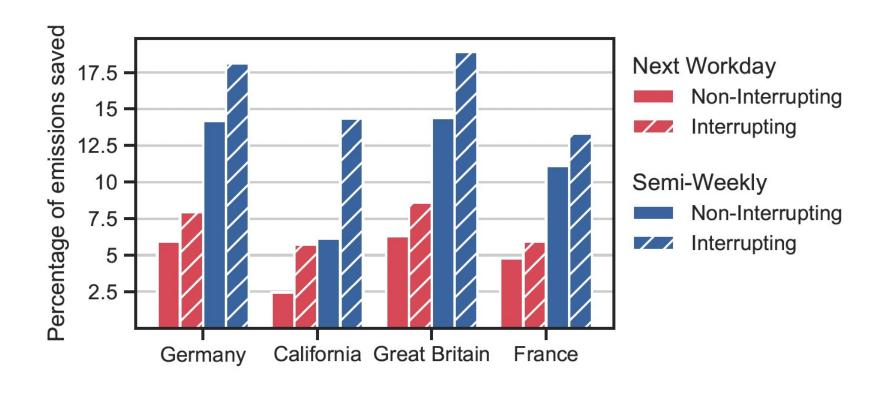
Scenario 2: Large Ad Hoc Jobs

 Setting: Jobs arrive randomly during working hours (Mo - Fr, 9:00h -17:00h)

- Baseline: Instant scheduling
- Investigate influence of
 - Deadlines
 - Interruptibility



Scenario 2: Overall Results



Admission Control

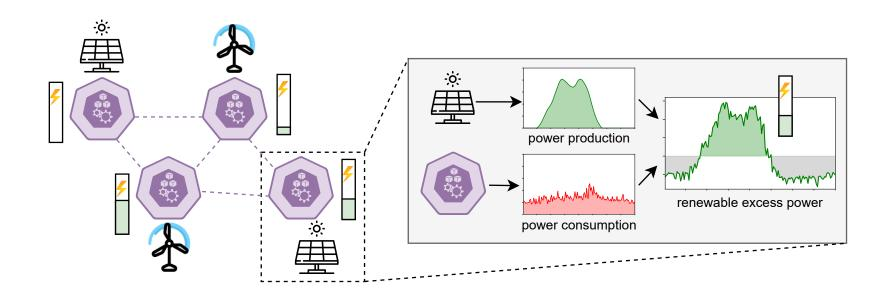
Cucumber: Renewable-Aware Admission Control for Delay-Tolerant Cloud and Edge Workloads. Philipp Wiesner, Dominik Scheinert, Thorsten Wittkopp, Lauritz Thamsen, and Odej Kao. Currently under review. 2022.

Problem Setting

- Assumptions:
 - Access to renewable energy sources, with not all the energy being used always, yet also no energy storage
 - Resource constrained compute nodes running a high-priority, time-critical base load, but over time also spare resources

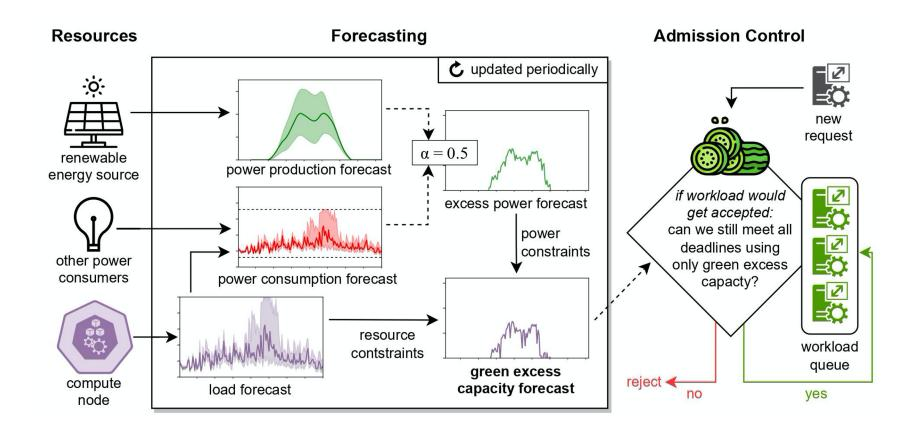
 Goal: Utilize excess energy by computing low-priority, delay-tolerant workloads

Renewable Excess Power



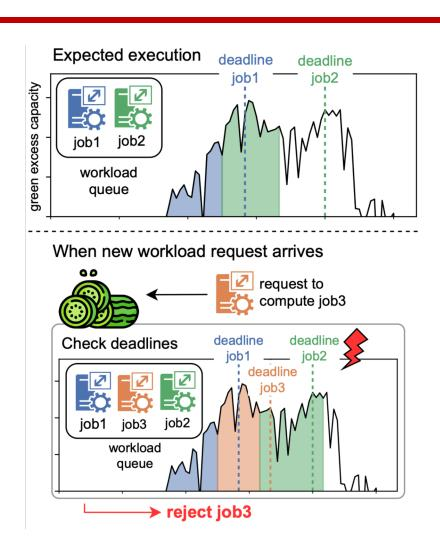
 In some settings local demand does temporarily not cover all produced power, yet is also not put into storage or grids

The "Cucumber" Concept

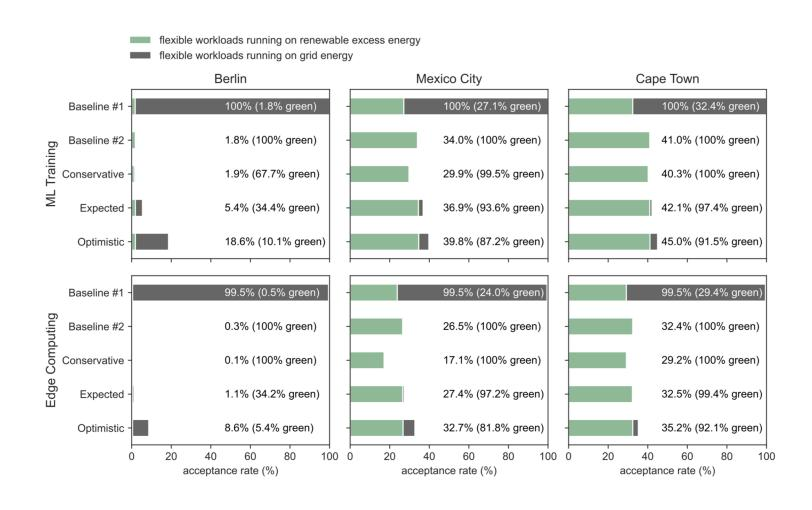


Admission Control

- For each incoming job, Cucumber checks if it can be computed using excess energy only
- Through probabilistic forecasts, admission can be tuned towards
 - conservative (low acceptance rate, low grid power usage) or
 - optimistic results (vice versa)

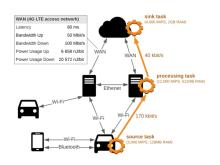


Evaluation Results



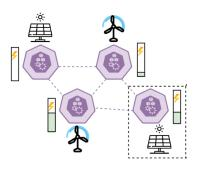
Outlook & Summary

Ideas for Next Steps



"Truer-to-life" experiments:

- More realistic and interesting simulations?
- Experiments with real hardware and systems?



Decentralized resource management:

- What happens beyond one node / datacenter?
- How should nodes negotiate workloads?



Continuous feedback for developers:

 How can CI/CD tools also report the energy consumption and emissions of applications?

Summary

- Taking carbon emission into account when managing edge/cloud computing workloads could reduce emissions
- Simulation, forecasting, and optimization methods will be valuable tools
- Not as clear how to get this into real services, systems, and developer tools though
- Interesting research into distributed systems, resource management, and also software engineering ahead

References

[1] Eric Masanet, Arman Shehabi, Nuoa Lei, Sara Smith, and Jonathan Koomey. "Recalibrating Global Data Center Energy-Use Estimates". Science 367. 2020

[2] Anders S.G. Andrae and Tomas Edler. "On Global Electricity Usage of Communication Technology: Trends to 2030". MDPI Challenges 6(1). 2015

Philipp Wiesner and Lauritz Thamsen. "LEAF: Simulating Large Energy-Aware Fog Computing Environments". In 5th IEEE International Conference on Fog and Edge Computing (ICFEC). 2021

Philipp Wiesner, Ilja Behnke, Dominik Scheinert, Kordian Gontarska, and Lauritz Thamsen. "Let's Wait Awhile: How Temporal Workload Shifting Can Reduce Carbon Emissions in the Cloud". In 22nd ACM/IFIP International Middleware Conference (Middleware). ACM. 2021